# Analysing Risk in Practice The CORAS Approach to Model-Driven Risk Analysis

Bjørnar Solhaug SECURWARE 2011-08-21



### Acknowledgments

 The research for the contents of this tutorial has partly been funded by the European Commission through the FP7 project SecureChange and the FP7 network of excellence NESSoS





### Contact

- Bjørnar Solhaug
- SINTEF ICT, Norway
- E-mail: <u>Bjornar.Solhaug@sintef.no</u>
- Web: www.sintef.no

### Overview

- Part I Introduction Risk management and the CORAS approach
- Part II Example-driven walkthrough of the CORAS method
- Part III Change management

### Part I: Introduction

Risk Management and the CORAS Approach

### Overview of Part I

- What is risk?
- What is risk management?
- Central terms
- What is CORAS?
- Main concepts
- The CORAS process
- Risk modeling
- Semantics
- Likelihood reasoning
- The CORAS tool
- Further reading

### What is Risk?

- Many kinds of risk
  - Contractual risk
  - Economic risk
  - Operational risk
  - Environmental risk
  - Health risk
  - Political risk
  - Legal risk
  - Security risk

### Definition of risk from ISO 31000

### Risk: Effect of uncertainty on objectives

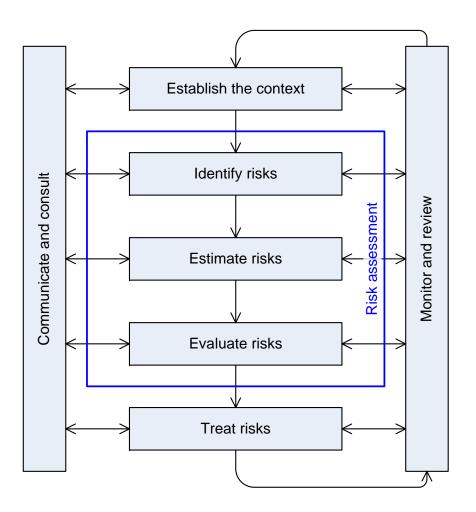
- NOTE 1 An effect is a deviation from the expected positive and/or negative
- NOTE 2 Objectives can have different aspects (such as financial, health and safety, and environmental goals) and can apply at different levels (such as strategic, organization-wide, project, product and process)
- NOTE 3 Risk is often characterized by reference to potential events and consequences, or a combination of these
- NOTE 4 Risk is often expressed in terms of a combination of the consequences of an event (including changes in circumstances) and the associated likelihood of occurrence
- NOTE 5 Uncertainty is the state, even partial, of deficiency of information related to, understanding or knowledge of an event, its consequence, or likelihood

# What is Risk Management?

Risk management:

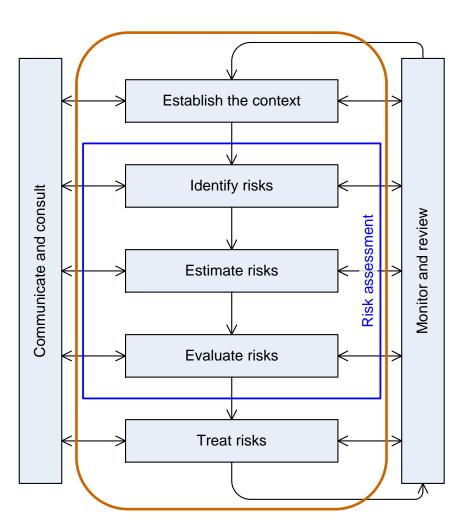
 Coordinated activities
 to direct and control
 an organization with
 regard to risk

 [ISO 31000:2009]

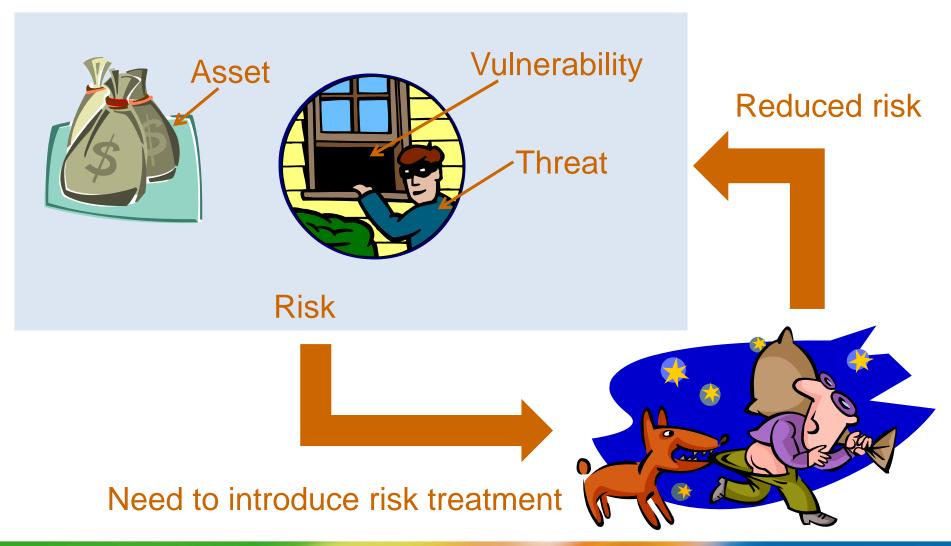


### Risk Analysis Involves


- Determining what can happen, why and how
- Systematic use of available information to determine the level of risk
- Prioritization by comparing the level of risk against predetermined criteria
- Selection and implementation of appropriate options for dealing with risk



### **Terms**

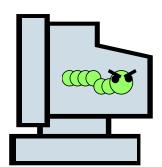


### **Terms**



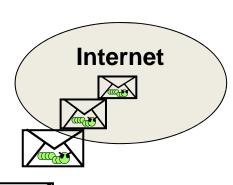
Computer running Outlook

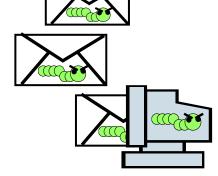




Infected PC







- Infected twice per year
- Infected mail send to all contacts

 $\circ$ 





Install virus scanner






Worm








# Risk Analysis Using CORAS

### Overview

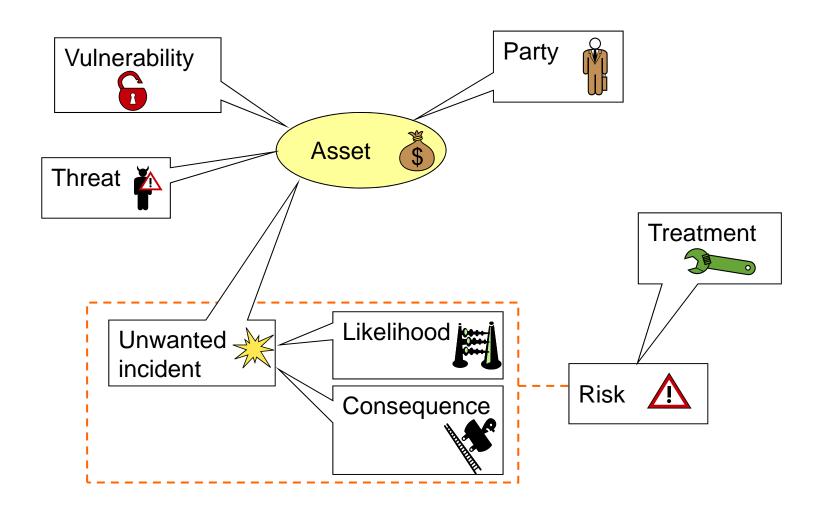
- What is CORAS?
- Main concepts
- Process of eight steps
- Risk modeling
- Semantics
- Calculus
- Tool support
- Further reading



### What is CORAS?

- CORAS consists of
  - Method for risk analysis
  - Language for risk modeling
  - Tool for editing diagrams
- Stepwise, structured and systematic process
  - Directed by assets
  - Concrete tasks with practical guidelines
  - Model-driven
    - Models as basis for analysis
    - Models as documentation of results
- Based on international standards

## Main Concepts



### **Definitions**

- Asset: Something to which a party assigns value and hence for which the party requires protection
- Consequence: The impact of an unwanted incident on an asset in terms of harm or reduced asset value
- Likelihood: The frequency or probability of something to occur
- Party: An organization, company, person, group or other body on whose behalf a risk analysis is conducted
- Risk: The likelihood of an unwanted incident and its consequence for a specific asset
- Risk level: The level or value of a risk as derived from its likelihood and consequence
- Threat: A potential cause of an unwanted incident
- Treatment: An appropriate measure to reduce risk level
- Unwanted incident: An event that harms or reduces the value of an asset
- Vulnerability: A weakness, flaw or deficiency that opens for, or may be exploited by, a threat to cause harm to or reduce the value of an asset

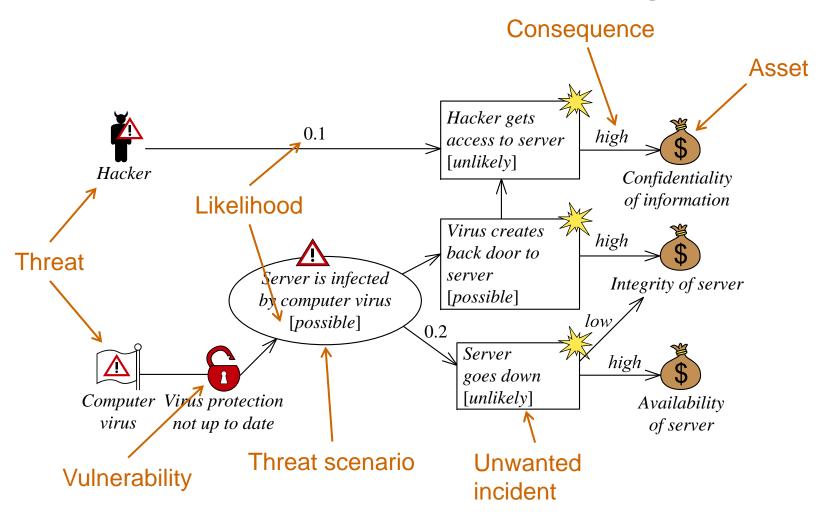
# Process of Eight Steps

1.	Preparations for the analysis	Establish
2.	Customer presentation of the target	context
3.	Refining the target description using asset diagrams	
4.	Approval of the target description	
5.	Risk identification using threat diagrams	Assess
6.	Risk estimation using threat diagrams	risk
7.	Risk evaluation using risk diagrams	
8.	Risk treatment using treatment diagrams	Treat risk

# Risk Modeling

- The CORAS language consists of five kinds of diagrams
  - Asset diagrams
  - Threat diagrams
  - Risk diagrams
  - Treatment diagrams
  - Treatment overview diagrams
- Each kind supports concrete steps in the risk analysis process
- In addition there are three kinds of diagrams for specific needs
  - High-level CORAS diagrams
  - Dependent CORAS diagrams
  - Legal CORAS diagrams

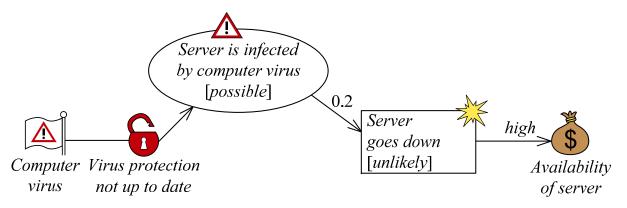
# Example: Threat Diagram



### **Semantics**

- How to interpret and understand a CORAS diagram?
- Users need a precise and unambiguous explanation of the meaning of a given diagram
- Natural language semantics
  - CORAS comes with rules for systematic translation of any diagram into sentences in English
- Formal semantics
  - Semantics in terms of a probability space on traces

## Example



#### Elements

- Computer virus is a non-human threat.
- Virus protection not up to date is a vulnerability.
- Threat scenario Server is infected by computer virus occurs with likelihood possible.
- Unwanted incident Server goes down occurs with likelihood unlikely.
- Availability of server is an asset.

#### Relations

- Computer virus exploits vulnerability Virus protection not up to date to initiate Server is infected by computer virus with undefined likelihood.
- Server is infected by computer virus leads to Server goes down with conditional likelihood 0.2.
- Server goes down impacts Availability of server with consequence high.

### Calculus for Likelihood Reasoning

• Relation  $\frac{v_1(P_1)}{(v_1 \sqcap v_2)(P_1 \cdot P_2)}$ 

• Mutually exclusive  $\frac{v_1(P_1)}{(v_1 \sqcup v_2)(P_1 + P_2)}$ vertices

Statistically  $\frac{v_1(P_1) \quad v_2(P_2)}{(v_1 \sqcup v_2)(P_1 + P_2 - P_1 \cdot P_2)}$ Statistically

$$\frac{v_1(P_1) \quad v_2(P_2)}{(v_1 \sqcup v_2)(P_1 + P_2 - P_1 \cdot P_2)}$$

# Guidelines for Consistency Checking

How to check consistency of likelihoods in CORAS diagrams

### Exact values in complete diagrams

Assigned value: v(p)

Calculated value: v(p')

Consistency check: p = p'

### Exact values in incomplete diagrams

Assigned value: v(p)

Calculated value: v(p')

Consistency check:  $p \ge p'$ 

### Intervals in complete diagrams

Assigned interval:  $v([p_i, p_j])$ 

Calculated interval:  $v([p'_i, p'_j])$ 

Consistency check:  $[p'_i, p'_j] \subseteq [p_i, p_j]$  or, equivalently,  $p_i \leq p'_i$  and  $p_j \geq p'_j$ 

### Intervals in incomplete diagrams

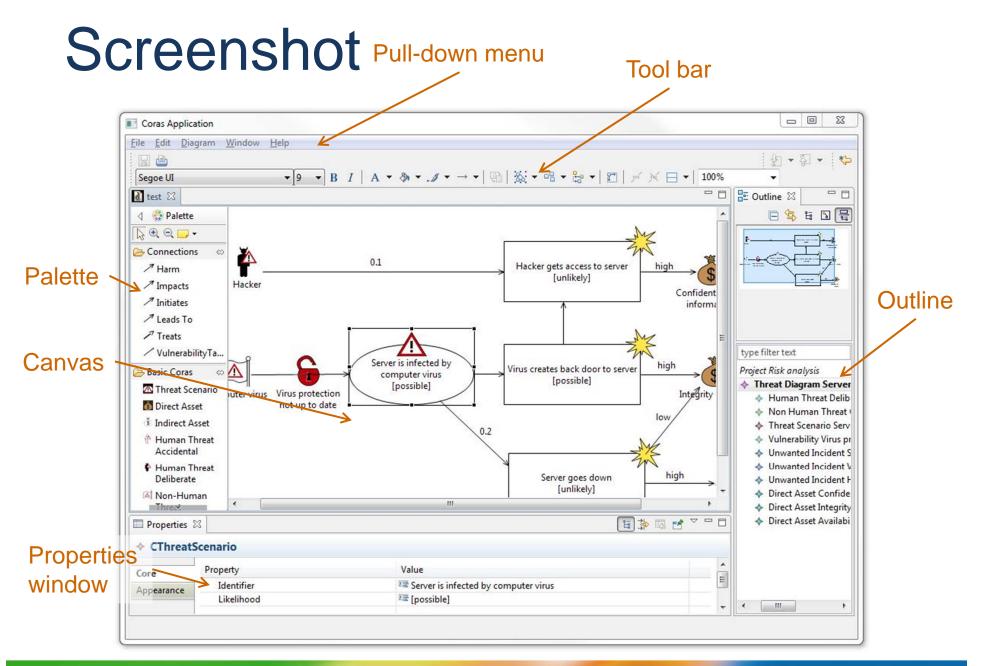
Assigned interval:  $v([p_i, p_j])$ 

Calculated interval:  $v([p'_i, p'_i])$ 

Consistency check:  $p_j \geq p'_i$ 

## **Tool Support**

- The CORAS tool is a diagram editor
- Supports all kinds of CORAS diagrams
- Suited for on-the-fly modeling during workshops
- Ensures syntactic correctness
- May be used during all the steps of a risk analysis
  - Documents input to the various tasks
  - Selection and structuring of information during tasks
  - Documentation of analysis results
- Download: http://coras.sourceforge.net/



## Further Reading

- Book:
  - www.springer.com/computer/swe/book/978-3-642-12322-1
  - Some chapters may be downloaded for free, including Chapter 3 which gives a Guided Tour of CORAS
- Tool:
  - http://coras.sourceforge.net/
  - Open source
- Formal semantics:
  - Gyrd Brændeland, Atle Refsdal, Ketil Stølen. Modular analysis and modelling of risk scenarios with dependencies. Journal of Systems and Software, volume 83, pages 1995-2013, Elsevier, 2010.